
How to Make Noise with iPad Synthesizers: A Comprehensive Guide for Electronic Music Explorers



How to Make a Noise: iPad Synthesizers Edition

by Simon Cann

Lending

★★★★ 4.2 out of 5

Language : English

File size : 4368 KB

Text-to-Speech : Enabled

Screen Reader : Supported

Enhanced typesetting : Enabled

Word Wise : Enabled

Print length : 119 pages



: Enabled

Prepare to embark on a sonic adventure as we delve into the fascinating world of iPad synthesizers and discover the art of crafting electronic music from the palm of your hand. This comprehensive guide will empower you with the knowledge and techniques to harness these powerful tools and unleash your musical creativity.

Choosing an iPad Synthesizer

The first step to making noise with iPad synthesizers is choosing the right app for your needs. Here are some popular options:

 GarageBand (free): Apple's versatile music production suite with a built-in synthesizer.

- Korg Module (\$19.99): Emulate classic synthesizers from Korg's legendary lineup.
- Moog Model D (\$39.99): Bring the iconic Moog sound to your iPad, known for its fat bass and creamy leads.

Creating Your First Patch

Once you've selected a synthesizer app, it's time to create your first patch, which is the set of settings that determine the sound of the synthesizer. Here's a step-by-step process:

- 1. **Choose an oscillator:** An oscillator is what generates the sound waves. Select a waveform (sine, sawtooth, etc.) and adjust the pitch and frequency.
- 2. **Add a filter:** A filter shapes the sound by removing or boosting certain frequencies. Experiment with different filter types (low-pass, high-pass, etc.) and cutoff frequencies.
- 3. **Tweak the envelope:** An envelope controls the dynamics of the sound. Adjust the attack (how quickly the sound starts), decay (how long it fades in), sustain (how long it holds), and release (how it fades out).
- 4. **Add effects:** Effects can add extra depth and character to the sound. Try adding reverb, delay, or distortion.

Making Music

Now that you have a basic patch, you're ready to start making music. Here are some tips:

- Play with the keys: Trigger the synthesizer's keys to create melodies and chords.
- **Use the modulation wheel:** The modulation wheel adds vibrato, pitch bending, or other effects to the sound.
- Record your performance: Most synthesizer apps allow you to record your playing so you can edit and arrange it later on.
- Collaborate with others: Many iPad synthesizers support external MIDI connections, allowing you to connect with other musicians for collaborative sessions.

Sound Design Techniques


Take your noise-making skills to the next level with these advanced sound design techniques:

- Layering: Combine multiple synthesizer patches to create rich and complex sounds.
- Modulation: Use the modulation matrix to control one parameter of the synthesizer with another, creating dynamic and evolving sounds.
- Automation: Record changes to the synthesizer's parameters over time, adding depth and movement to your music.
- Sample manipulation: Import audio samples into the synthesizer and manipulate them to create unique textures and soundscapes.

The journey into the world of iPad synthesizers is an endless exploration of sound and creativity. By mastering the art of noise-making, you will unlock the potential to create your own electronic masterpieces. Whether you're a

seasoned musician or just starting your musical adventure, iPad synthesizers offer limitless opportunities for sonic exploration and musical expression.

So, embrace the digital soundscapes, experiment with different patches and techniques, and let your imagination soar with iPad synthesizers. The world of noise awaits your creation.



How to Make a Noise: iPad Synthesizers Edition

by Simon Cann

Print length

Lending

4.2 out of 5

Language : English

File size : 4368 KB

Text-to-Speech : Enabled

Screen Reader : Supported

Enhanced typesetting : Enabled

Word Wise : Enabled

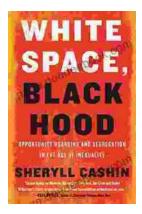


: 119 pages : Enabled



Every Cowgirl Loves Rodeo: A Western Adventure

Every Cowgirl Loves Rodeo is a 2021 American Western film directed by Catherine Hardwicke and starring Lily James, Camila Mendes, and Glen...



Opportunity Hoarding and Segregation in the Age of Inequality

In an age marked by profound inequality, the concepts of opportunity hoarding and segregation have emerged as pressing concerns. These phenomena...