
# Seahorses for Beginners Abridged: A Comprehensive Guide to Keeping and Caring for These Enchanting Underwater Creatures

Seahorses, with their captivating appearance and peculiar characteristics, have enthralled marine enthusiasts for centuries. These enigmatic creatures belong to the family Syngnathidae, which also includes pipefishes and dragonfishes. Seahorses are renowned for their intricate body structure, where males bear the eggs, and their remarkable ability to blend seamlessly with their surroundings through camouflage.

For those contemplating bringing home the magic of seahorses, this beginner's guide will provide everything you need to know. From selecting the appropriate species to establishing and maintaining a suitable habitat, we'll cover all aspects of seahorse care.



### Seahorses For Beginners: (Abridged) by Mike French

★★★★★ 5 out of 5
Language : English
File size : 14773 KB
Text-to-Speech : Enabled
Screen Reader : Supported
Enhanced typesetting : Enabled
Print length : 141 pages
Lending : Enabled



**Choosing the Right Seahorse Species for Beginners** 

With over 40 species of seahorses, selecting the right one for your aquarium can be bewildering. As a beginner, opting for more resilient species is advisable. Here are two excellent options:

- **Hippocampus reidi (Pot-bellied Seahorse):** This hardy species is ideal for beginners due to its adaptability and tolerance of varying water conditions. They typically grow to around 4 inches in length, making them suitable for smaller tanks.
- **Hippocampus kuda (Yellow Seahorse):** Known for their vibrant yellow coloration, these seahorses are relatively easy to care for and reach a slightly larger size of 6-8 inches. They are known for their adaptability and make excellent choices for community tanks.

#### **Creating the Ideal Habitat for Seahorses**

Seahorses require a specialized environment to thrive. Here are the key elements to consider when setting up your aquarium:

- **Tank Size:** For a single seahorse, a 10-gallon tank is sufficient. However, if you plan on keeping multiple seahorses, a larger tank of at least 20 gallons is recommended.
- Water Parameters: Seahorses prefer water temperatures between 72-78°F (22-26°C), a pH of 8.0-8.3, and a specific gravity of 1.020-1.025. Maintaining these parameters is crucial for their well-being.
- **Filtration:** A high-quality filtration system is essential to ensure water cleanliness and remove waste products. Canister filters or hang-on-back filters with a flow rate suitable for the tank size are recommended.

- **Substrate**: Live sand can provide a natural habitat for beneficial bacteria and small organisms that seahorses can feed on.
- **Live Rock:** Live rock is not mandatory but offers numerous advantages, including filtration, providing surfaces for hiding and grazing, and supporting a diverse ecosystem within the aquarium.
- **Plants:** Plants help oxygenate the water and offer seahorses places to shelter and hide. Opt for soft, non-abrasive plants that will not damage their delicate bodies.

#### **Feeding Your Seahorses**

Seahorses are carnivores and require live food to meet their nutritional needs. Their diet primarily consists of:

- Live Brine Shrimp: A staple food for seahorses, brine shrimp are easy to culture and provide essential nutrients.
- **Live Mysis Shrimp:** A highly nutritious food that offers a good source of protein and other essential vitamins.
- **Copepods:** Tiny crustaceans that can be introduced into your aquarium to provide a natural food source for seahorses.
- Live Amphipods: These small, shrimp-like creatures can also be offered as a supplement to the seahorse's diet.

#### **Breeding Seahorses**

Seahorse breeding can be a rewarding experience, but it requires patience, dedication, and proper care. Here's a summary of the breeding process:

- **Pairing:** Establishing a compatible breeding pair is crucial. Observe their interactions to identify signs of courtship behavior.
- **Mating:** The male seahorse develops a brood pouch where the female deposits her eggs. The male fertilizes the eggs and carries them until they hatch.
- **Gestation:** The gestation period varies among species but typically lasts around 10-20 days.
- **Fry Care:** After hatching, the fry should be moved to a separate rearing tank and provided with live food suitable for their size.


#### **Common Health Issues in Seahorses**

As with any animal, seahorses can occasionally experience health issues. Common problems include:

- **Bacterial Infections:** Bacterial infections can manifest as skin lesions, cloudy eyes, or lethargy. Prompt treatment with antibiotics is necessary.
- **Fungal Infections:** Fungi can cause white or cotton-like growths on the body. Treatment involves anti-fungal medications.
- **Nutritional Deficiencies:** Ensuring a varied and nutritious diet is essential to prevent deficiencies. Symptoms of deficiencies can include lethargy, weight loss, and abnormal growth patterns.

- **Parasites:** Seahorses can be susceptible to external and internal parasites. Regular inspections and quarantine procedures can help prevent infestations.

Seahorses, with their unique charm and captivating nature, can bring immense joy and fascination to any aquarium. By providing them with the appropriate habitat, diet, and care, you can create a thriving and healthy environment for these enigmatic creatures. Remember to approach seahorse keeping with patience and dedication, and you will be rewarded with the unforgettable experience of observing these enchanting underwater wonders.



#### Seahorses For Beginners: (Abridged) by Mike French

★ ★ ★ ★ 5 out of 5

Language : English

File size : 14773 KB

Text-to-Speech : Enabled

Screen Reader : Supported

Enhanced typesetting : Enabled

Print length : 141 pages

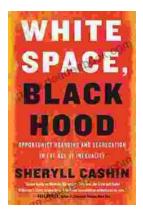
Lending : Enabled





## **Every Cowgirl Loves Rodeo: A Western Adventure**

Every Cowgirl Loves Rodeo is a 2021 American Western film directed by Catherine Hardwicke and starring Lily James, Camila Mendes, and Glen...



## Opportunity Hoarding and Segregation in the Age of Inequality

In an age marked by profound inequality, the concepts of opportunity hoarding and segregation have emerged as pressing concerns. These phenomena...