
The Ultimate Guide to Mastering the Ukulele: From Beginner to Pro

Welcome to the captivating world of the ukulele! This charming instrument has captured the hearts of music lovers worldwide with its sweet melodies and versatile sound. Whether you're an aspiring musician or a seasoned performer, playing the ukulele offers an enriching and rewarding experience. In this comprehensive guide, we will embark on a journey to unlock the secrets of this enchanting instrument and guide you from beginner to pro.

Choosing Your Ukulele

The first step towards your ukulele adventure is selecting the perfect instrument. Ukuleles come in various sizes, shapes, and materials.



How to Play the Ukulele: A Complete Guide for

Beginners by Dylan Green

★ ★ ★ ★ ★ 4 out of 5 Language : English : 5228 KB File size Text-to-Speech : Enabled Enhanced typesetting: Enabled Word Wise : Enabled Print length : 63 pages : Enabled Lending Screen Reader : Supported Paperback : 64 pages Item Weight : 7.8 ounces

Dimensions : 8.5 x 0.16 x 11 inches

- Soprano: The smallest and most common size, ideal for beginners and children.
- Concert: Slightly larger than the soprano, with a sweeter and fuller sound.
- Tenor: A mid-sized ukulele with a deeper and richer tone.
- Baritone: The largest and bassy ukulele, suitable for jazz and blues.

Learning the Basics

Once you have your ukulele, it's time to learn the fundamentals. Start by understanding the basic structure and components:

- **Fretboard:** The wooden neck with metal frets that divide it into frets.
- **Strings:** Four strings (G, C, E, A) tuned to various pitches.
- Body: The soundbox that amplifies the sound produced by the strings.

Strumming Basics

Strumming is the primary technique used to play the ukulele. There are several strumming patterns:

- Downstrokes: Hitting the strings in a downward motion.
- Upstrokes: Hitting the strings in an upward motion.

 Alternating: Combining downstrokes and upstrokes in various sequences.

Chord Progressions

Chords are groups of notes played together. They form the harmonic foundation of a song. Begin with simple chords like C, G, and F, gradually expanding your repertoire.

Fingerpicking

Fingerpicking involves using your fingers to pluck individual strings, creating intricate melodies and harmonies. This technique requires dexterity and practice.

Advanced Techniques

As you progress, explore advanced techniques to enhance your playing:

- Vibrato: Adding a slight vibrato by shaking the ukulele while playing notes.
- **Fingerstyle:** Combining strumming and fingerpicking to create a fuller and more expressive sound.
- Capo Use: A capo clamps onto the fretboard to change the key of a song.

Consistency is Key

Regular practice is crucial for improvement. Aim to practice for at least 15-30 minutes daily.

Variety in Practice

Mix up your practice by experimenting with different strumming patterns, chords, and songs.

Listen to Others

Listen to ukulele players and bands to gain inspiration and learn new techniques.

Find a Mentor or Teacher

Consider seeking guidance from a ukulele teacher or mentor. They can provide personalized feedback and accelerate your progress.

Storing Your Ukulele

Store your ukulele in a cool and dry place, away from moisture and extreme temperatures.


Changing Strings

Replace strings as needed (typically every 3-6 months) to maintain optimal sound quality.

Cleaning Your Ukulele

Clean your ukulele gently with a soft, dry cloth. Avoid using abrasive materials or harsh cleaners.

Embarking on a ukulele-playing journey is a rewarding endeavor that offers endless possibilities for musical expression and enjoyment. Whether you aspire to perform on stage or simply share your love for music with friends, the ukulele is an accessible and versatile instrument that will enrich your life with its captivating melodies. Remember to be patient, practice consistently, and enjoy the process of learning this delightful instrument. With dedication and passion, you will unlock the secrets of the ukulele and become a master of its enchanting sound.



How to Play the Ukulele: A Complete Guide for

Beginners by Dylan Green

★ ★ ★ ★ ★ 4 out of 5 Language : English File size : 5228 KB Text-to-Speech : Enabled Enhanced typesetting: Enabled Word Wise : Enabled Print length : 63 pages : Enabled Lending Screen Reader : Supported Paperback : 64 pages

Item Weight

Dimensions : 8.5 x 0.16 x 11 inches

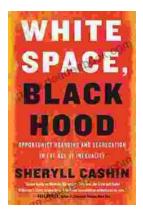
: 7.8 ounces





Every Cowgirl Loves Rodeo: A Western Adventure

Every Cowgirl Loves Rodeo is a 2021 American Western film directed by Catherine Hardwicke and starring Lily James, Camila Mendes, and Glen...



Opportunity Hoarding and Segregation in the Age of Inequality

In an age marked by profound inequality, the concepts of opportunity hoarding and segregation have emerged as pressing concerns. These phenomena...